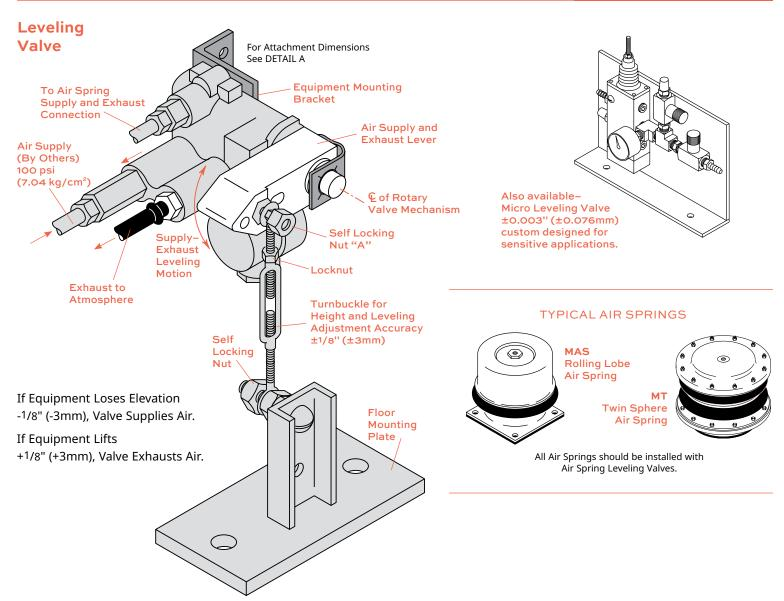
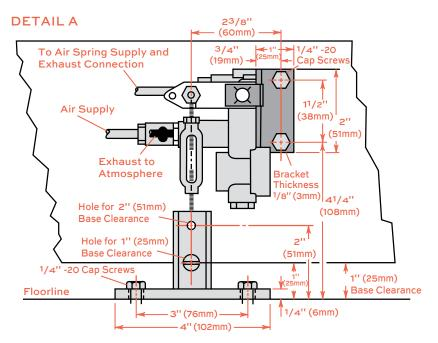
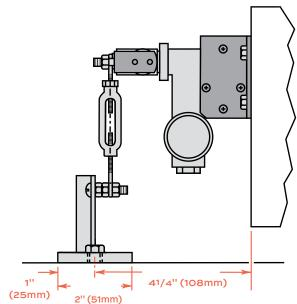
## AIR SPRING LEVELING VALVE ASSEMBLIES











## FILTER CONTROL PANELS

**FCP-206** 

The filter control panel prevents oil and water from reaching the air springs. The pressure regulator with the built-in gauge allows for precise setting of air pressure supplied to the air springs. Valves at each end of the assembly allow for maintenance of the filter control panel without having to depressurize the air spring system. 141/2" (369mm 16" (407mm) 3/4" (19mm) Pressure Regulator with Gauge 41/2" (114mm) Needle Valve (152mm) Air Filter Assembly 1/4" (6mm) Tube **Connection On Both** 3/8" (10mm) Dia. **Ends Of Filter Control** 4 Holes Panel (6mm) All Air Spring Systems Must Be installed with Leveling Valves and Air Supply Systems 0

See Data Sheet DS-206 page 5•51 for additional information.